SHENA DRISCOLL SALVATO LECTURER III: TESOL

Easing Course Navigation for Students

February 4, 2020 SUNY Cortland

WHAT IS YOUR DESTINATION?

A journey of a thousand miles starts with a single step.

- LAO TZU


WHERE ARE YOU & WHAT ARE THE CONDITIONS?

students who have
never used Blackboard
used Blackboard for F2F
classes

taken hybrid or online classes

RESOURCES

- meet with your instructional
 - designer in person
- ask students for feedback
- ask colleagues to see their pages
 - and/or share tips
- use **Blackboard help** (locally and
 - at https://help.blackboard.com/)



- times



MEANINGFUL ACTIVITIES TO ALLOW FOR PRACTICE & FAMILIARITY

upload ungraded assignment information sheet • take a quiz unlimited number of

content of syllabus






ENCOURAGE practical life skills

- managing self
- identifying quality questions
- taking action by asking
 - questions

WHAT I'VE LEARNED ALONG THE JOURNEY



IN GENERAL

ready to see

 organize and present clearly and consistently show only what students are



CHOICES

- ENTRY PAGE • specific to course
- TEACHING STYLE
 - banner
 - buttons
 - color scheme
- MODULES VS. FOLDERS
 - use student view to decide

TOOLS

MENU ON LEFT

- buttons
- subheadings
- dividers

SET REVIEW STATUS

per item for
 students and
 instructor

SUBSCRIBE TO DISCUSSION FORUMS

- critical for notification
- button is not
 obvious

FOLDERS

 add text for clarity

or on not

TIPS

- - center
- - email ALL announcements
- make attachments open in a **new** window (preferably .pdf)
- use reverse chronological order (content, discussions) to eliminate
 - unnecessary scrolling
- add graphics
- vary your text
 - change font and **size**
 - <u>underline</u>, **bold**, *italicize*
 - use bullets and add color (be mindful of students who are colorblind)


• "set as external grade" on grade

• "send copy of this announcement" to

SUGGESTIONS

- - you and students **subscribe**)
- walk students through how to view
 - scoring rubrics (don't assume they
 - know)
- organize by class or week with dates
- include instructions in discussion
 - **forum** (links, etc.) so students don't
 - need to search for them

• make a **Q&A discussion forum** (be sure



CHALLENGES

- Ideas for a workaround?

• OTHERS?

• NO SEARCH FEATURE ON BLACKBOARD

• TRACKING ACTIVITIES THAT STUDENTS COMPLETE BUT DON'T SUBMIT

EXPERIENCE YOUR COURSE FROM THE STUDENTS' PERSPECTIVES

"Enter Student Preview"

"I WOULD LIKE TO SAY THAT YOUR ONLINE COURSE IS VERY EASY TO UNDERSTAND AND USE. IT DEFINITELY MAKES A DIFFERENCE COMPARED TO OTHER ONLINE CLASSES I HAVE HAD. I DON'T FEEL LIKE I HAVE TO SEARCH ALL OVER YOUR WEBSITE FOR THE ASSIGNMENTS BECAUSE THEY ARE ALL IN ONE SPOT WITH HELPFUL AND DESCRIPTIVE INSTRUCTIONS. THAT HELPS A LOT AND I WISH THAT ALL MY ONLINE CLASSES HAD A FORMAT LIKE THIS."

Unsolicisted student comment shared on Thursday of week 1, Spring 2020

What else do you do to ease course navigation for students?



and a state

CONTACT INFORMATION

OFFICE

Old Main room 227-D

PHONE

(607) 753-2033

EMAIL

shena.salvato@cortland.edu

